

RESILIENT DESIGN PROPERTIES OF A DRIVERLESS TRANSPORT SYSTEM

M. Wied, J. Oehmen and T. Welo

Abstract

From its origin in ecology, resilient system properties have attracted wider interest for their applications to man-made systems. Previous research has shown that a simple conceptual model seems to capture much resilience thinking across disciplines and system types. In this paper, we apply that model to study resilient properties in the design and development of an autonomous public transport system, attempting to circumvent the problem of commitment under uncertainty. We identify a number of resilient system properties and classify them by function into six distinct categories.

Keywords: complex systems, risk management, project management, design strategy

1. Introduction

Many important events in a system's life cycle cannot be known in advance. Nonetheless, irreversible up-front design commitments have to be made. Addressing the problem of commitment under uncertainty, this paper argues that systems should generally be designed to perform under a wider range of conditions, than traditionally considered. In other words, systems should be more resilient to changing conditions. This problem is part of the wider challenge of implementing design strategy under uncertainty.

Originally conceptualised for understanding natural systems, resilient system properties have recently gained wider interest for their application to the design of man-made systems. A literature review (Wied et al., under review) has shown that much resilience thinking, currently fragmented across disciplines and system types, is captured by a relatively simple conceptual model. This paper applies those concepts to study resilient properties in the design and development of a real-world system, asking: How do resilient properties modify the relationship between performance and condition variables in the design and development phase of a driverless transport system?

In doing to, we aim to better understand what resilient properties are, and how they can be practically applied to the design of man-made systems.

The remainder of this paper is organised as follows: Section 2 outlines the fundamental design problem of commitment under uncertainty. Section 3 introduces and defines resilient system properties, while Section 4 applies these concepts to identify resilient system properties in a case study of a real-world system under design. Finally, Section 5 proposes a classification of resilient properties in systems design.

2. A fundamental design problem

According to Simon (1997, p. 111), "Everyone designs who devises courses of action aimed at changing existing situations into preferred ones". However, many important events in a system's life cycle cannot be known in advance. Nonetheless, design commitments have to be made. Following Hubbard (2009,

p. 80) uncertainty is defined as "the lack of complete certainty – that is, the existence of more than one possibility. The "true" outcome/state/result/value is not known".

The problem of commitment under uncertainty has been studied extensively in many fields, including game theory (von Neumann and Morgenstern, 1944), problem solving (Rittel and Webber, 1973), strategy (Schelling, 1980), policy planning (Lempert et al., 2003), and elsewhere. The problem arises when both uncertainty and commitment are present. Uncertainty without commitment holds open the option of correction when uncertainties are resolved. Conversely, commitment without uncertainty enables designing for certain conditions, without the possibility of error.

The combination of uncertainty and commitment is widely recognised in the literature on systems design. Veenvliet et al. (2011) consider the problem of commitment under uncertainty inherent to the design of all engineering systems: Early commitments are made under uncertainty, which subsequently decreases throughout the system's life cycle. In parallel, commitment increases as irreversible decisions compound. This fundamental problem is illustrated in Figure 1.

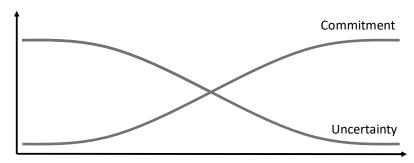


Figure 1. Commitment and uncertainty through a system's life cycle

The basic plot of the upward-sloping commitment curve and the downward-sloping uncertainty curve is featured in many design, engineering, and management models. The uncertainty curve is reflected in the 'cone of uncertainty', describing decreasing uncertainty over the system's life cycle as sources of variability are eliminated (Antunes and Gonzalez, 2015). Early work by (Merrow et al., 1981, p. 32) draw a similar cone when studying the increasing accuracy of cost estimates through the progression of the design process. Earlier still, Arrow (1955, p. 3) observed that in military R&D projects "[...] the a priori probability distribution of the state of nature [...] is relatively flat to begin with. On the other hand the successive posteriori distributions after more and more studies have been conducted are more and more sharply peaked or concentrated in a more limited range, and therefore we have better and better information for deciding what the next step shall be". More recently, declining uncertainty curves are used as a measure of risk reduction in 'risk burn-down charts' (Chaudhuri and Chaudhuri, 2011).

Turning to the upward-sloping commitment curve, this phenomenon is also treated widely in the literature. It is captured by the 'cost of change' curve, i.e. the cost of undoing earlier decisions (Mitchell, 1985). Other authors draw a similar curve by plotting cumulative expenditure against time (Maylor, 2010, p. 34). Aaltonen et al. (2017) investigated 'path dependence' in decisions, showing how early decisions constrained the scope of later ones. The phenomenon of commitment is likewise captured in the 'constraints of physicality' emphasised by iterative design paradigms (Sebastian, 2017). Here, a distinction is made between material and non-material systems. It is argued that the former is subject to the laws of physical matter, and are less malleable than non-material systems e.g. information, organisational, or service systems, etc. In the following, resilient system properties are introduced as a possible solution to the design problem of commitment under uncertainty.

3. Resilient system properties

Etymologically meaning to 'rebound' (Rose, 2017), the concept of resilience was first introduced by Holling (1973) in the field of ecology, and has now been applied in many other fields (Hosseini et al., 2016). In engineering, the application of resilient properties is relatively new compared to other domains (Hosseini et al., 2016), and was introduced by the safety engineering community (Woods, 2006).

However, as noted by (Martin-Breen and Anderies, 2011, p. 13), "there remains a considerable amount of work before resilience in systems will be a useful off-the-shelf concept for practitioners".

To this end, based on the work of Carpenter et al. (2001) in the field of ecology, Wied et al. (under review) proposed a simple conceptual model for understanding resilience in engineering systems. This model seems to underpin much resilience thinking across disciplines and system types in the literature. The model distinguishes between performance variables, condition variables, and resilient properties in any system. Performance variables are the set of value variables defining the performance of a system. These are output variables, whose attributes are to be preserved, minimised, or maximised. Conditions are variables that influence the system's performance, and which may change over the lifetime of the system. Finally, resilient properties are variables modifying the relationship between performance and conditions. Figure 2 summarises the three variable types and the relationships between them in a conceptual model (hereafter termed the PCR Model).

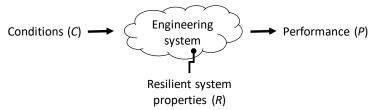


Figure 2. The PCR Model: A model for understanding resilient systems (Wied et al., under review)

Here, a system's performance (P) is determined by the conditions (C) under which it operates, and its resilient properties (R). The three sets of variables and their relationships can be expressed as a function:

$$P = f(C, R) \tag{1}$$

In which,

- P is the set of value variables defining the performance of the system;
- C is the set of condition variables affecting P;
- R is the set of mediating variables, which, together with C, determine P; and,
- f is the relationship between P, C, and R.

Taking this view, the resilience of a system depends on the relationship between its performance and condition variables. The defining behavioural characteristic of a resilient system is its ability to modify this relationship, as illustrated in Figure 3.

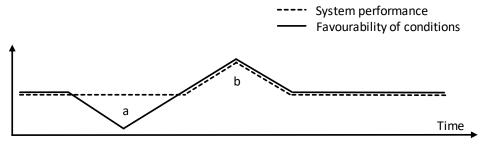


Figure 3. Resilient systems behaviour (Wied et al., under review)

As shown, a resilient system is able to sustain its level of performance under deteriorating conditions and improve its performance under favourable conditions. In doing so, a resilient system achieves an avoidance advantage and an exploitation advantage, denoted (a) and (b), respectively. The two types of advantage is sometimes called 'bounce back' and 'bounce forward', in the resilience literature (Meerow and Stults, 2016, p. 5). It follows, that the advantages granted by a system's resilient properties depends on the volatility of the conditions under which it operates, i.e. under certain and stable conditions, resilient system properties offer no performance advantage.

Armed with these concepts, we are now in a position to study resilient properties of a real-world system.

4. Resilient design properties in a driverless transport system

In the following, the PCR Model is applied to identifying resilient properties in the design and development stage of a real-world system, seeking to answer the research question: How do resilient properties modify the relationship between performance and condition variables in the design and development phase of a driverless transport system?

4.1. The case

The selected case under study is titled 'Transforming Urban Planning Providing Autonomous Collective Mobility' (abbreviated TUPPAC). The project is a three-year development effort (November 1st, 2017 to October 31st, 2020). The project aims to develop and demonstrate intelligent 'first and last mile' services, investigate user interaction and behaviour with driverless busses, and develop plans for integrating the system with a light rail transport system in Greater Copenhagen (to be completed: 2023-2024). The project is funded by Urban Innovative Actions (UIA), with a budget of DKK 31.4 million. The project is a collaboration between eight partners: Albertslund (municipality), Gladsaxe (municipality), Nobina a/s (commercial bus operator), IBM Denmark ApS (commercial technology supplier), Roskilde University (transport researchers), The Technical University of Denmark (DTU) (transport researchers), Gate 21, (a partnership between municipalities, research institutions and businesses in Greater Copenhagen), and Loop City (an association of ten urban municipalities) (TUPPAC, 2017).

4.2. Methodology

Following Yin (2014, p. 51), the present study is a single descriptive case study, employed to confirm, challenge and extend theory. This approach was chosen, first, because the model of resilient system properties, discussed in the previous section, is in the early stages of the research cycle (theory development), and neither the content of the categories, nor the relationships between them are clear in advance. Second, the aim of this study is to identify and classify variable types. Hence, there is no need to remove the system from its natural setting to control the attributes of those variables. Third, the case methodology lends itself well to the 'how' format of the research question, and the unit of analysis - the contemporary design and development phase of one system's life cycle (Yin, 2014, p. 9), specifically, the part that is within the scope of the TUPPAC project.

Choosing a case system in the design phase of its life cycle (De Weck et al., 2011, p. 36) minimises the scope for after-the-fact rationalisation. At the time of the case study, the eventual fate of the system remains unknown. Third, the system studied faces the problem of commitment under uncertainty, and there is a clear need to address the fundamental design problems involved. Fourth, in choosing a case illustrative of resilient system properties, the experience of the development team was likewise a factor. In particular, Nobina, IBM, Gate 21, and Loop City manage extensive portfolios of development projects, and are expected to bring a range of solutions to bear on the problems involved.

The system variables were identified and classified on the basis of the definitions of performance, conditions and resilient properties in the PCR Model. Variables were identified from two sources: 1) The project description, as detailed in the application for funding for UIA (TUPPAC, 2017) (submitted April 14th, 2017), and 2) interviews with representatives of each of the eight project partner organisations mentioned above (through November 2017). The separation in time between the two sources represents the time from submission of the project application until notification of funding (November 1st. 2017). Representatives with the closest involvement in the project from all involved project partners were selected as interviewes. Interviews were conducted from November 17th to 30th. The semi-structured interviews followed (Kvale, 1996, p. 145), and were conducted on the basis of shared interview guide, moving from open questions about the assumptions underpinning the project (introducing questions), followed by probing, follow-up, interpreting, and specifying questions, before concluding with structuring questions. To encourage openness, interviewees were guaranteed anonymity, and that no direct quotes would be published. Interviews were conducted in-person or over the phone/Skype. The interview duration was about one hour. Interviews were recorded and transcribed. Transcriptions were subsequently coded by variable type, and statements were triangulated for consistency and accuracy against the project description and against the responses given by other interviewees.

4.3. Results

Table 1 gives an overview of the identified performance and condition variables, and the resilient properties. As described in Section 3, performance variables are any value variable defining the performance of a system. Conditions are defined as variables that affect the system's performance, and which may change over the lifetime of the system. Finally, resilient properties are defined as variables modifying the relationship between performance and conditions. The categorisation of performance variables in the first column follows the structure of the implementation work packages of the project. Anonymised references to interviewees are noted in parenthesis. Resilient properties are numbered for subsequent reference.

Table 1. Performance, conditions and resilient properties

Performance **Conditions Resilient properties** Obtain legislative approval: Will the system be 1) Postponement: At the time of applying for UIA-As its first objective, the approved? Legislative funding, the legislative framework for testing project must obtain approval is not guaranteed, driverless vehicles on public roads was still underway and will be conditioned by legislative approval from through Parliament. Project launch was scheduled The Danish Transport safety requirements, with after legislation was expected to be passed. Should the Authorities for activities which the system must legislative process have been delayed, the project was involving testing driverless comply. These prepared for further postponement (TUPPAC, 2017, technology on public roads requirements will not be p. 64) (h). Should the legislation have been rejected (TUPPAC, 2017, p. 64). The fully known before the end by Parliament or proved prohibitively restrictive, the format of the application and of the approval process (h, project could have been aborted before major costs the requirements developed f). Testing autonomous onwere sunk (TUPPAC, 2017, p. 64). through the application demand service outside 2) Modifiability: During project design, meetings process are themselves predetermined routes, is an were held with transport authorities to obtain early deliverables of the project, especially controversial indications about the likely legal requirements, then setting precedence for activity, which could be underway. These meetings were used to avoid further development of the limited by legal safety legislative show-stoppers in the project specifications. system (h). requirements (h). Other activities were kept deliberately vague to allow for later modification (h, e). Legislation was passed July 1st, and project activities can now be designed with a high probability of approval (h). Rather than seeking legislative approval for all project activities in a single application, the application process is divided into parallel applications. This is done to make approval of the less controversial activities independent of the more controversial ones, both in terms of time-to-approval, risk of rejection, and added requirements (h). Will it be safe? The 3) **Postponement:** On the basis of experiments Demonstrate operational safety: The number of operational safety of the abroad, this project was launched at a time when the accidents is to reduce to zero system depends on a range core technology was judged sufficiently mature to during the project period of issues. These include, achieve an acceptable safety record (h, f, d). (TUPPAC, 2017, p. 21). In issues with the system 4) Control: The system will be developed through a addition, the project is to itself, interactions with series of increasingly complex, controlled produce safety guidelines for other road users, as well as environments, from pre-tests in enclosed areas, over subsequent developments deliberate disruption, user tests in simple environments, to full operational (TUPPAC, 2017, p. 30). A sabotage, hacking, service in open complex environments. Only when severe accident involving hijacking, etc. (f, e, a, h). operational safety and reliability has been fatalities could cause demonstrated on in one best bed will the system authorities to call a halt to advance to the next one (TUPPAC, 2017, pp. 22, 40). public road testing, pending a review (e). This risk is 5) Trial and error: On both the hardware and the compounded by parallel software side, the project allows for a number of trialdevelopment projects, any of and-error cycles through which the system is which could be the cause (f). incrementally modified and improved (TUPPAC,

Demonstrate practical applicability: The project is to develop, test, and demonstrate practical solutions to the principal problems of integrating driverless bus transport into the public mobility chain (TUPPAC, 2017, p. 20). According to project partners, this objective entails a number of developmental objectives, including demonstrating flexible routing (h, f), virtual stops/on-demand service (h, f, a), increasing the speed of the vehicles to normal traffic speeds (f, a, e), demonstrating integration with other modes of transport in the public mobility chain (TUPPAC, 2017, p. 50), (f, g), and demonstrate integration with other road users (TUPPAC, 2017, p. 37), (f, e).

Will the system prove practical? Demonstrating the practical applicability of the system hinges on whether the system can operate under the full range of seasonal weather conditions (f), whether safety standards are compatible with normal traffic speeds (f, a, e), how well the system synchronises with the public mobility chain, (f, e), if the time-loss involved in on demand service is acceptable (f), and the behaviour of other road users (f, e).

How will users respond to the system? The user response to the system depends on a number of factors, including whether users like the service (a, f), whether enough users will demand it (e), whether users will accept transitions between modes of transport (f), as well as the attractiveness of competing substitutes (f).

- 2017, p. 37). On the software side, 'white hat' hackers will attempt to identify IT-security weaknesses (TUPPAC, 2017, p. 39).
- 6) Redundancy: For all initial tests, a human steward will be on-board, or have the option of remotely taking control of the vehicles (TUPPAC, 2017, p. 37). Even if the technology proves unable to handle some complex situations initially, the human steward can bridge the gap. This allows user data on e.g. ondemand service to be gathered before the system is fully developed (f, a). Eventually eliminating need for an on-board steward is necessary for realising the economic advantages of the technology. The cost of the driver is estimated at two thirds of the operational cost of traditional bus transport (f).
- 7) Influence: The results of the system tests (if successful) will influence the design of the LRT stations (a, e), ensuring access and guidance infrastructure. In addition, as part of the project, bus lanes will be fitted with guidance equipment and signs for other road users, reducing the complexity of the environment (e, f).
- 8) Flexible goals: The project is to "develop, test and demonstrate practical solutions to the principal problems of integrated, driverless bus transport" (TUPPAC, 2017, p. 20),. There are many ways to achieve that goal (f), and some deliverables of the project are kept deliberately vague, hedging against uncertainties in the system's capabilities and requirements (a, f, h). Experience, requirements, and data guiding subsequent developments are project outputs in themselves (TUPPAC, 2017, p. 18). This project thus influences the scope and the direction of subsequent development efforts in the field (e, f).
- 9) Multi-functionality: Driverless technology has broader applications than the 'first and last mile problem' (f). Therefore, given positive results, the success of the system is only partially dependent on solving this problem (and by extension the parallel development of the LRT system). The option of alternative applications, e.g. as stand-alone system, is, at least in principle, retained (e, h).
- 10) Pre-emption: Because of the possibilities for reducing the complexity of the operation, through special lanes and dedicated guidance infrastructure, the advent of driverless public bus transport is expected to be ahead of autonomous cars in complex urban areas (TUPPAC, 2017, p. 18), perhaps by as much as a decade (f). This allows the project to preempt what may prove to be a significant competing substitute (f, g).
- 11) Influence: The project is able to selectively recruit early users. Early users include students at the Technical University of Denmark, whom are expected to be both physically fit and curious (e). Later users

Demonstrate positive user response: The project is to investigate and solve the principal problems of user interaction with the system (TUPPAC, 2017, p. 43). This entails several achievements, including ease and comfort of use, ease of transfer to other traffic nodes, affordability, and at least partial superiority over competing alternatives (f, e, a, g). The system is to be a

| practical improvement of users' everyday life, beyond the expected initial excitement by the novelty of the technology (a, b, g). | | will be commuters to an industrial area with a high expected demand (a). In addition, the project includes an awareness campaign aimed at shaping the attitudes of potential users of the system (TUPPAC, 2017, p. 20). |
|---|---|--|
| | | 12) Modifiability: Through the project, the system is to be developed and modified to meet user requirements, and off-set perceived disadvantages of the technology. These include lower cost, more frequent service, and the possibility of on-demand and flexible routing (f). |
| | | 13) Flexible goals: It is not a requirement that the technology appeals to all user groups, only that the project identifies the relevant users (e, a). |
| Insure further development: | Will development | 14) Influence: Project partners are already involved |
| The project is to be part of a | continue? Further | in parallel development projects in the area, and |
| development chain, bridging | development of the system | expect to use the results of this project to leverage |
| the final technology | efforts depends on positive | funding for subsequent development efforts, directed |
| readiness levels, and the | results of this project (f, c), | at system problems identified, but not solved, in this |
| resulting technology is to be | on continued political | project (c, f, a, g). |
| scalable and transferable (TUPPAC, 2017, p. 18). | backing, and on obtaining funding for further | 15) Influence: As a channel of influence, several |
| This entails making the | developments (a, e, g). | project partners report directly to political decision- |
| technology ready for | developments (a, e, g). | makers (TUPPAC, 2017, p. 19). This allows the |
| commercial use (f). In | | project to increase political awareness and to shape |
| addition, the project is to | | political attitudes to the system (a, e, g). |
| attract funding for parallel | | |
| and subsequent projects for | | |
| the next phases of | | |
| development (e, a, e, c), and | | |
| ensuring political backing | | |
| for subsequent efforts (a, e). | | |

5. Discussion

As described, in the case study conducted herein, designers face the problem of commitment under uncertainty. The performance of the system they are building is influenced by a large number of conditions, many of which are both unknown and beyond their direct control. Designers are nonetheless forced to make irreversible design commitments. As shown, attempting to circumvent this problem, designers resort to a range of resilient design properties, seeking to modify the relationship between performance and conditions. The resilient properties identified can be classified into six categories, as illustrated in Figure 4:

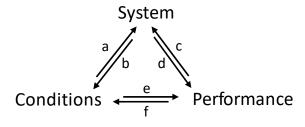


Figure 4. A classification scheme for resilient properties

This classification is derived by asking: What is adapting to what? As shown, this yields six classes of resilient properties. Thus, a) contains resilient properties that fit conditions to a given system. Following this scheme, Table 2 classifies the resilient properties identified in Table 1.

Table 2. Classification of resilient properties

| Classification of resilient properties | Identified resilient properties |
|---|--|
| a) Fit conditions to the system: These | 1) Postponement to fit legislation to the system |
| properties modify conditions to fit a | 4) Control to fit test conditions to the system |
| given system. | 7) Influence to fit operating conditions to the system |
| | 10) Pre-emption to fit the competitive situation to the system |
| | 14) Influence to fit further developments to the system |
| | 15) Influence to fit political attitudes to the system |
| b) Fit the system to conditions: These properties modify a system to fit given conditions. | 2) Modifiability to fit the system to legislative conditions |
| c) Fit performance to the system: These properties modify performance requirements to fit a given system. | 8) Flexible goals to fit performance standards to the system |
| d) Fit the system to performance: These | 5) Trial and error to fit the system to safety requirements |
| properties modify a system to fit given | 6) Redundancy to fit early performance to requirements |
| performance requirements. | 12) Modifiability to fit performance to user preferences |
| e) Fit conditions to performance: These | 3) Postponement to fit the technology to safety requirements |
| properties modify conditions to fit given | 11) Influence to fit early users to the system's performance |
| performance requirements. | |
| f) Fit performance to conditions: These | 9) Multi-functionality to fit performance to alt. applications |
| properties modify performance | 13) Flexible goals to fit users to the system's performance |
| requirements to fit given conditions. | |

As shown, the resilient properties cluster around fitting conditions to the system. At this stage, designers are 'setting the scene' for their creation, and are working to set up the legislative, physical, competitive, and political conditions in which their system is to operate. To this end, resilient properties exploiting timing to fit conditions to the system predominate. Postponement is used to ensure sufficient technological maturity. Conversely, pre-emption is employed to get ahead of potential competitors. Properties seeking to internalise conditions into the system are also employed to fit conditions to the system. Through control measures, conditions are modified, or the odds of fit are stacked in the system's favour by influencing conditions.

As shown in Table 1, resilient properties are identified right along the task sequence of the project, from legal approval to hand-over to the next stage of the system's life cycle. Along this sequence, the performance of the later tasks are themselves conditioned by the preceding ones. It is also observed, that, while some resilient properties address specific conditions, e.g. legislative approval, others are generic, addressing whole clusters of conditions at once, e.g. trial and error. As an additional observation, some resilient design properties seems to form a 'ladder of escalation', ensuring that if one resilient property proves insufficient to modify the relationship between performance and conditions, another resilient property can take over. As an example, in demonstrating the practical applicability of the system, resilient properties 6 through 9 form escalating attempts to modify the relationship between this performance variable and the conditions upon which it depends.

Finally, the resilient properties identified here are merely those currently under consideration by the system's designers. This is not an exhaustive list, and it is not clear that the properties identified are the most relevant ones. These may be fertile questions for further research.

6. Conclusions

Using the conceptual model of resilient systems as a framework, a number of performance and condition variables were identified, along with the resilient properties modifying the relationship between them. On this basis, it is possible to answer the research question: How do resilient properties modify the relationship between the performance and condition variables in the design of an early-stage driverless transport system?

The resilient properties of the system modify the relationship between performance and conditions in six distinct ways. Resilient properties seek to attain a three-way 'fit' between a system, its performance, and the conditions under which it operates. By doing so, resilient properties allow circumvention of the problem of commitment under uncertainty. Resilient properties have both offensive and defensive aspects, allowing the system to 'bounce back' under adverse conditions and to 'bounce forward' under favourable conditions.

Theoretically, the approach to resilient systems taken here cuts across many aspects of systems design, touching upon robust decision making, muddling through, operations research, risk management, and other schools of thought. Practically, this study takes steps to making resilient systems thinking a practical field, applicable to the problems faced by designers of real-world systems.

Acknowledgements

The authors would like to thank the representatives of the following organisations for freely giving their time to this study: Gladsaxe Municipality, Nobina Denmark, IBM Denmark ApS, The Technical University of Denmark, Roskilde University, Loop City, Albertslund Municipality, and Gate 21. In addition, the authors gratefully acknowledges the Brightline Initiative and the DTU-NTNU Alliance PhD Programme for funding this study.

References

- Aaltonen, K., Ahola, T. and Artto, K. (2017), "Something old, something new: Path dependence and path creation during the early stage of a project", *International Journal of Project Management*, Vol. 35 No. 5, pp. 749–762. https://doi.org/10.1016/j.ijproman.2017.03.004
- Antunes, R. and Gonzalez, V. (2015), "A Production Model for Construction: A Theoretical Framework", *Buildings*, Vol. 5 No. 1, pp. 209–228. https://doi.org/10.3390/buildings5010209
- Arrow, K.J. (1955), Economic Aspects of Military Research and Development, RAND Cooperation Document D-3142
- Carpenter, S., Walker, B., Anderies, M, and Abel, N. (2001), "From Metaphor to Measurement: Resilience of What to What?", *Ecosystems*, Vol. 4 No. 8, pp. 765–781. https://doi.org/10.1007/s10021-001-0045-9
- Chaudhuri, D.J. and Chaudhuri, A. (2011), "AGILE Burndown Chart deviation Predictive Analysis to Improve Iterative Planning", *International Conference on Software Engineering Research and Practice*, pp. 443–449.
- De Weck, O., Magee, C.L. and Roos, D. (2011), Engineering Systems: Meeting Human Needs in a Complex Technological World, The MIT Press, Cambridge, Massachusetts.
- Holling, C.S. (1973), "Resilience and stability of ecological systems", *Annual Review of Ecology and Systematics*, Vol. 4, pp. 1–23. https://doi.org/10.1146/annurev.es.04.110173.000245
- Hosseini, S., Barker, K. and Ramirez-Marquez, J.E. (2016), "A review of definitions and measures of system resilience", *Reliability Engineering and System Safety*, Vol. 145, pp. 47–61. https://doi.org/10.1016/j.ress.2015.08.006
- Hubbard, D.W. (2009), *The Failure of Risk Management: Why It's Broken and How to Fix It*, John Wiley & Sons. Kvale, S. (1996), *Interviews: an introduction to qualitative research interviewing*, Sage Publications. https://doi.org/10.1016/S1098-2140(99)80208-2
- Lempert, R.J., Popper, S.W. and Bankes, S.C. (2003), "Shaping the Next One Hundred Years: New Methods for Quantitative, Long-Term Policy Analysis", *Technological Forecasting and Social Change*, RAND, Vol. 71 No. 3, pp. 305-307. https://doi.org/10.1016/j.techfore.2003.09.006
- Martin-Breen, P. and Anderies, J.M. (2011), *Resilience: A Literature Review*. [online] The Bellagio Initiative. Available at: https://opendocs.ids.ac.uk/opendocs/handle/123456789/3692
- Maylor, H. (2010), *Project Management*, 4th ed., Financial Times, Prentice Hall.
- Meerow, S. and Stults, M. (2016), "Comparing conceptualizations of urban climate resilience in theory and practice", *Sustainability*, Vol. 8 No. 7, pp. 1–16. https://doi.org/10.3390/su8070701
- Merrow, E.W., Phillips, K.E. and Myers, C.W. (1981), Understanding Cost Growth and Performance Shortfalls in Pioneer Process Plants, RAND Corporation, Santa Monica, USA.
- Mitchell, P.J. (1985), "Holding down the cost of change", In: Del Re, R. and McKittrick, H.V. (Eds.), *The Role of the Resident Engineer*, American Society of Civil Engineers, pp. 128–137.
- Rittel, H.W.J. and Webber, M.M. (1973), "Dilemmas in a General Theory of Planning", *Policy Sciences*, Vol. 4 No. 2, pp. 155–169. https://doi.org/10.1007/BF01405730
- Rose, A. (2017), Defining and Measuring Economic Resilience from a Societal, Environmental and Security Perspective, Springer, pp. 19–27. https://doi.org/10.1007/978-981-10-1533-5
- Schelling, T.C. (1980), The Strategy of Conflict, Reprint, Harvard University Press.

- Sebastian, S.T. (2017), "Agile development and the constraints of physicality: A network theory-based cause-andeffect analysis", *Proceedings of the International Conference on Engineering Design (ICED 17)*.
- Simon, H.A. (1997), "The sciences of the artificial, (third edition): By Herbert A. Simon. MIT Press, Cambridge, MA. (1996). 231 pages. \$14.50", Computers & Mathematics with Applications, Vol. 33 No. 5, p. 130. https://doi.org/10.1016/S0898-1221(97)82941-0
- TUPPAC (2017), "Application for Urban Innovative Actions", submitted April 2017, confidential, unpublished. Veenvliet, K.T., Broenink, J.F. and Bonnema, G.M. (2011), Systems Design and Engineering: Facilitating Multidisciplinary Development Projects, CRC Press.
- von Neumann, J. and Morgenstern, O. (1944), *Theory of Games and Economic Behavior*, Princeton University Press. https://doi.org/10.1515/9781400829460
- Woods, D. (2006), "Engineering Organizational Resilience to Enhance Safety: A Progress Report on the Emerging Field of Resilience Engineering", *Proceedings of the Human Factors and Ergonomics Society Annual Meeting*, pp. 2237–2241. https://doi.org/10.1177/154193120605001910
- Yin, R.K. (2014), Case Study Research Design and Methods, 5th ed., Sage, Thousand Oaks, CA. https://doi.org/10.3138/cjpe.30.1.108

Morten Wied, PhD Fellow Technical University of Denmark, Management Engineering Building 424, Room 022, 2800 Kongens Lyngby, Denmark Email: mowi@dtu.dk